

A Touchstone Energy® Cooperative 🕅

April 2018 Vol. 18 No. 12

Cooperative Connections

Getting the **DIRT** on Underground Damages

Page 8

A Day with a Lineworker Page 12

Know what's below. **Call** before you dig.

April is National Safe Digging Month Digging? Call 8-1-1 First



Spring is an optimal time of year to dream up and achieve your landscaping masterpiece, or perhaps you're planning to build a new deck to enjoy those cool summer evenings. If any of your spring projects require digging – such as planting trees or shrubs, or setting posts – remember to dial 811 first.

Underground utilities, such as buried gas, water and electric lines, can be a shovel thrust away from turning a spring project into a disaster.

Play it safe by dialing 811 to find out where utility lines run on your property. Your call will be routed to a local "one call" center. Tell the operator where you're planning to dig and what type of work you will be doing, and affected local utilities will be notified.

In a few days, a locator will arrive to designate the approximate location of any under-

Scott Kittelson scott.kittelson@wce.coop

These areas will be marked with flags or paint so you'll know what's below. Then the safe digging can begin.

ground lines, pipes and cables.

Although many homeowners tackling do-it-yourself digging projects are aware of "Call Before You Dig" services, the majority doesn't take advantage of the service. A national survey showed that only 50 percent of homeowners called to have their lines marked before starting digging projects, according to the Common Ground Alliance (CGA), a federally mandated group of underground utility and damage prevention industry professionals. CGA data also shows that an underground utility line is damaged every six minutes in the U.S. because someone decided to dig without first dialing 811.

Even simple tasks like installing a new mailbox post can damage utility lines, which can disrupt service to an entire neighborhood, harm diggers and potentially result in fines and repair costs.

Never assume the location or depth of underground utility lines. There's no need: the 811 service is free, prevents the inconvenience of having utilities interrupted and can help you avoid serious injury. For more information about local services, visit www.call811.com.



One easy call gets your utility lines marked and helps protect you from injury and expense.

Safe Digging Is No Accident: Always Call 811 Before You Dig

Visit call811.com for more information.



MANAGER'S COLUMN

West Central Electric Cooperative Connections

(USPS No. 018-988) **President** Mike McQuistion, Fort Pierre

Vice President Shad Riggle, Hayes

Secretary/Treasurer Kenneth Miller, Draper

Directors

Rich Bendt, Kadoka Marty Hansen, Philip David J. Mertens, Kennebec Kevin Neuhauser, Midland Paul Patterson, Draper Jim Smith, Vivian Jim Willert, Belvidere

Attorney

David Larson, Chamberlain

CEO/Manager Steve Reed, Murdo

Our Mission is to Provide Safe, Reliable Service to our Member Owners.

West Central Electric Cooperative, Inc., is an equal opportunity provider and employer.

Call 605-669-8100 24-hour Dispatching

WEST CENTRAL ELECTRIC COOPERATIVE CONNECTIONS is published monthly by West Central Electric Cooperative, Inc., PO Box 17, Murdo, SD 57559. Periodicals Postage Paid at Murdo, SD 57559 and at additional mailing offices. Electric cooperative members devote \$1 from their monthly electric payments for a subscription. Nonmember subscriptions are available for \$18 annually.

POSTMASTER: Send address changes to: West Central Electric Cooperative Connections, PO Box 17, Murdo, SD 57559; telephone 605-669-8100; fax 605-669-2358; e-mail wcec@wce.coop; Web site: www.wce.coop; Twitter: @WCElectric; Facebook:

www.facebook.com/WestCentralElectricCooperative


www.facebook.com/westCentralElectricCooper

Design assistance by SDREA



PCA Rolls into Monthly Bill

It sure seems like it's been cold this winter and the numbers bear that out. The heating degree days for February were 61 percent more than in 2017 and 35 percent higher than the historical average. Hopefully we will have a pleasant spring with plenty of moisture.



Steve Reed, CEO

steve.reed@wce.coop

Several years ago, when the previous administration started its war on coal which caused wholesale power costs to rise, the board implemented the Power Cost Adjustment (PCA) clause. This was intended to allow us to pass along the increased power cost on without having to redo our rates each time as all we needed to recover was a portion of the increased power cost. The wholesale rates have leveled off and look stable for the near term. The board has decided to roll the PCA, currently at 3.2 cents per kWh, into the regular rate. There is no change in the amount you are being billed, only that the previous PCA amount will become part of the base energy charges. I hope that the PCA won't be needed again for several years. This change will take effect with the March billing period.

We are preparing for our construction season and urge you to contact us as early as possible if you are needing a new service or service modification, so we can accommodate your schedule.

TransCanada has been in the news again, signaling they plan to build the Keystone XL pipeline. They have indicated that construction will begin in 2019. This is a story I have heard before, so until they give us the official notice to proceed, I won't get too excited. We have had many false starts on this project since we started working on it in April of 2008 (yes that is 10 years ago). We will keep you informed as we progress.



SAFETY TIPS

Power Tools and Equipment Safety

Many do-it-yourself projects involve the use of power tools. Working with power tools requires skilled instruction and training. They can be deadly if not properly used or maintained.

The most common scenario for power tool-related electrocutions is when the equipment comes in contact with live electrical wires while it is being used.

Facts and Statistics:

- According to the U.S. Consumer Product Safety Commission (CPSC), there are nearly 400 electrocutions in the United States each year.
- Approximately 15 percent of electrocutions are related to consumer products.
- 8 percent of consumer product-related electrocutions each year are attributed to electrical accidents with power drills, saws, sanders, hedge trimmers and other electric power tools.
- 9 percent of consumer product-related electrocutions each year are caused by accidents involving the use of lawn and garden equipment and ladders, which come into contact with overhead power lines.

Power Tool Safety Tips:

- Use ground fault circuit interrupters (GFCIs) with every power tool to protect against electric shocks.
- Do not use power tools with an extension cord that exceeds 100 feet in length.
- Never use power tools near live electrical wires or water pipes.
- Use extreme caution when cutting or drilling into walls where electrical wires or water pipes could be accidentally touched or penetrated.
- If a power tool trips a safety device while in use, take the tool to a manufacturer-authorized repair center for service.
- When working with electricity, use tools with insulated grips.
- Appropriate personal protective gear should be worn when using power tools.
- Do not use power tools without the proper guards.
- When using a wet-dry vacuum cleaner or a pressure washer, be sure to follow the manufacturer's instructions to avoid electric shock.

Personal Protective Equipment (PPE):

- Safeguards on outdoor electric tools are there for a reason. Make sure that they are always in place before operating.
- Invest in the safety goggles, hearing protection, dust masks, gloves and other safety gear as recommended for each tool. A few dollars now are well worth the lifetime of good sight and hearing that they are protecting.
- Wear the appropriate clothes for the job. Wearing sandals while mowing the lawn is just asking for trouble.

Source: safeelectricity.org

Five Easy Ways to

CELEBRATE EARTH DAY

Every Day

- 1. Conserve water by taking showers instead of baths.
- 2. Turn off all lights when you leave a room.
- **3.** Bring your reusable bags to the market and other stores when shopping.
- **4.** Go paperless. Pay as many bills as possible online.
- 5. Ditch the car and walk when possible.

KIDS CORNER SAFETY POSTER



"Spring is coming! Don't fly kites near power lines."

Taylor Brooks, 7 years old

Taylor is the daughter of Tyson Brooks, Lake Andes, S.D. He receives his internet service through Charles Mix Electric Association, Lake Andes.

Kids, send your drawing with an electrical safety tip to your local electric cooperative (address found on Page 3). If your poster is published, you'll receive a prize. All entries must include your name, age, mailing address and the names of your parents. <u>Colored drawings are encouraged</u>.

euze

evera

Jalapeno Poppers

18 fresh jalapenos cut in half 18 slices thin bacon, cut in (stems intact if possible), halves seeds and membrane cleaned out (wear gloves) Toothpicks 1 (8 oz.) pkg. cream cheese

2/3 cup grated Cheddar cheese

2 green onions, chopped

Bottled barbecue sauce

Rubber gloves or plastic bags for working with the jalapenos

In a bowl, combine cream cheese, cheddar cheese and chopped green onion mixing gently. Stuff the pepper halves with the cheese mixture. Wrap bacon slices around each pepper half, covering as much of the surface as possible and do not stretch the bacon. Secure the bacon with a toothpick and then brush the surface of the bacon with barbecue sauce. Place on a cookie sheet lined with parchment paper. Bake at 275°F. for 1 hour or until bacon is done. Serve hot or room temperature.

Note: These can be assembled a day in advance, kept refrigerated and then baked or baked, frozen and reheated prior to serving. Experiment with different cheeses or jellies instead of barbecue sauce.

Judy Mendel, Doland

Mocha Freeze

2 cups vanilla ice cream, softened

1 T. chocolate syrup 1/2 cup crushed ice

1/4 cup cold strong coffee

Combine ingredients in blender; blend well. Makes 4 servings.

Becki Hauser, Tripp

Triple Berry Special

Hannah Schoenfelder, Cavour

1 cup frozen strawberries	1/2 cup buttermilk
1 cup raspberries	1-1/2 cups strawberry yogurt
1 cup blueberries	2 T. honey
1 cup milk	2 T. flax meal
Combine ingredients in blender; blend well.	

Southwest Chili Cups

1/2 lb. lean ground beef

1 (15 oz.) can black beans, drained and rinsed

1 (8 oz.) can tomato sauce

4 tsp. McCormick[®] Chili Powder

2 tsp. McCormick® Oregano Leaves, finely crushed, divided

1 tsp. McCormick[®] Garlic Powder

RECIPES

2 (8 oz. each) pkgs. corn muffin mix

1 cup shredded Cheddar cheese

3/4 cup sour cream

1/4 cup thinly sliced green onions

Brown beef in large skillet on medium-high heat. Drain fat. Add beans, tomato sauce, chili powder, 1 tsp. oregano and garlic powder; mix well. Bring to boil. Reduce heat to low; simmer 5 minutes. Prepare corn muffin mix as directed on package, adding remaining 1 tsp. oregano. Spoon batter into 12 greased and floured or paperlined muffin cups, filling each cup 2/3 full. Spoon beef mixture into each cup, gently pressing into batter. Sprinkle with cheese. Bake at 400°F. for 12 minutes or until edges of muffin cups are golden. Cool 5 minutes in pan on wire rack. Top each cup with sour cream and green onions. Makes 12 servings.

Nutritional Information Per Serving: Calories 317, Total Fat 13g, Sodium 659mg, Cholesterol 67mg, Carbohydrates 38g, Protein 12g, Dietary Fiber 3g

Pictured, Cooperative Connections

Orange Julius

1/2 cup water	1 T. sugar	
1/2 cup milk	1/4 tsp. vanilla	
1/3 cup frozen orange juice	6 ice cubes	
Combine ingredients in blender; blend well.		

Fay Swenson, Rapid City

Please send your favorite casserole, dairy and dessert recipes to your local electric cooperative (address found on Page 3). Each recipe printed will be entered into a drawing for a prize in June 2018. All entries must include your name, mailing address, telephone number and cooperative name.

Maintain an Efficient, Comfortable, Healthy Indoor Humidity Level Year-Round



James Dulley www.dulley.com

Dear Jim: I have lived in hot and cold areas and had indoor humidity problems in both. What is an efficient, comfortable humidity level and how can I maintain it year-round? – Steve W.

> Send inquiries to: James Dulley, Cooperative Connections, 6906 Royalgreen Dr., Cincinnati, OH 45244 or visit www.dulley.com.

Dear Steve: Humidity-related problems are generally worse during winter in the north and during summer in the south, but there can be year-round problems everywhere. Indoor humidity levels can be controlled by just opening windows or running the furnace or air conditioner more, but these options increase your utility bills and waste energy.

There is not just one ideal indoor humidity level. When referring to personal comfort, a target of 40 percent to 45 percent relative humidity is good. Most people are comfortable with a relative humidity ranging from 30 percent to 50 percent and can tolerate 20 percent to 60 percent. With relative humidity in the proper range, your furnace or central air conditioner thermostat can be set down or up respectively to save energy.

When the relative humidity level is too high, there can be serious health problems related to allergies, dust mites, mold, mildew, and other harmful microbes. Being at the other extreme with relative humidity too low, a person's mucous membranes may dry out which increase the susceptibility to cold and respiratory illness. Also some nasty microbes prefer excessively dry air.

To understand how to control indoor humidity year-round, it is important to understand the term "relative humidity" or RH. Warmer air can hold more water vapor (moisture) than can colder air. If the air at 75 degrees has a RH of 50 percent, it means the air is holding 50 percent of the maximum amount of water vapor it can hold at that temperature.

If that air drops to 50 degrees, that same amount of water vapor may now be 70 percent RH. When the air gets cool enough, next to window glass during winter or the refrigerator door seal during summer, it reaches a point where the air can no longer hold that much water vapor. This is called the dew point. This is when your windows or refrigerator door sweat.

You can purchase an inexpensive hygrometer at most hardware stores to measure to indoor relative humidity. Since you are having humidity-related problems, your best gauge of the proper relative humidity is when the problems are alleviated or, at least, tolerable.

For example, if you have old single-pane windows in the north, you would have to get the relative humidity level to an uncomfortably low level to avoid all window condensation on cold winter nights. In the south, it may not be possible to stop all mold and mildew in the bathroom even if you run the vent fan and your central air conditioner almost continuously.

The keys to maintaining a comfortable and efficient indoor humidity level are controlling the sources of moisture and ventilating them efficiently. The average person gives off one-quarter cup of moisture per hour just breathing. Cooking for a family of four produces five cups of moisture per day. A shower contributes one-half pint and a bath contributes one-eighth pint.

Exterior moisture sources are leaky roofs, plumbing, windows, doors, etc. Once you have taken care of these problem areas, check the slope of the ground around your home. It should slope slightly downward away from the house walls. Even with the best new windows, soggy soil around your home allows excess moisture to migrate indoors year-round.

Installing new efficient replacement windows or exterior storm windows is the best method to control a window condensation problem efficiently. This also saves energy during the summer cooling season. With more efficient glass, you should be able to close insulating window shades at night to save energy. With old windows, closing shades exacerbates condensation problems.

Install new bathroom vent fans with humidity sensors. These come on automatically and run until the humidity level drops. With a manual switch, you have to either turn it off prematurely when you leave for work or let it run all day. Check the seal around the clothes dryer duct leading the outdoor vent.

Install a new furnace/heat pump with a variable-speed blower and compatible thermostat to allow it to run in an efficient dehumidification mode during summer. Make sure the damper handle on the central humidifier is set for the proper season. Use electric countertop cookers and vegetable steamers in the garage instead of in the kitchen during summer.

S.D. Science Bowl Champs Since 1995

- 2018: Rapid City Stevens High School
- 2017: Rapid City Stevens High School
- 2016: Rapid City Stevens High School
- 2015: Rapid City Stevens High School – Team No. 1
- 2014: Rapid City Central High School - Team No. 1
- 2013: Rapid City Central High School - Team No. 1
- 2012: Aberdeen Central High School – Team No. 2
- 2011: Vermillion High School
- 2010: Greater Sioux Falls Home School Association
- 2009: Aberdeen Central High School
- 2008: Aberdeen Central High School
- 2007: Greater Sioux Falls Home School Association
- 2006: Rapid City Central High School
- 2005: Rapid City Central High School
- 2004: Rapid City Stevens High School
- 2003: Rapid City Stevens High School
- 2002: Vermillion High School
- 2001: Huron High School
- 2000: Huron High School
- 1999: Huron High School
- 1998: Vermillion High School
- 1997: Alcester-Hudson High School
- 1996: Philip High School
- 1995: Aberdeen Central High School

1994: Brookings High School

Source: https://www.wapa.gov/ regions/UGP/ScienceBowl/Pages/ south-dakota-winners.aspx and https://science.energy.gov/wdts/nsb/ about/historical-information/past-national-science-bowl-winners/past-hswinners/other-participants-1994/



Science Bowl Six Pack Stevens Captures State Science Bowl Title

Students from Stevens High School in Rapid City, S.D., secured that school's sixth-straight South Dakota Science Bowl Championship title. In fact, a Stevens team has won the competition eight of the 25 times the competition has been held.

The Raiders won the Feb. 17 regional competition for the 2018 National Science Bowl[®] (NSB) in Huron and advance to compete in the NSB National Finals in April in Washington, D.C. The South Dakota event was coordinated by the Western Area Power Administration.

"The National Science Bowl® continues to be one of the premier academic competitions across the country and prepares America's students for future successes in some of the world's fastest growing fields in science, technology, and engineering," said U.S. Secretary of Energy Rick Perry. "I am proud to oversee a Department that provides such a unique and empowering opportunity for our nation's students, and I am honored to congratulate Stevens High School in advancing to the National Finals, where they will continue to showcase their talents as the top minds in math and science."

The NSB brings together thousands of middle and high school students from across the country to compete in a fastpaced question-and-answer format where they solve technical problems and answer questions on a range of science disciplines including biology, chemistry, Earth and space science, physics and math.

A series of 113 regional middle school and high school tournaments are being held across the country from January through March. Winners will advance to represent their areas at the National Science Bowl[®] held from April 26 to April 30 in Washington, D.C., for the final middle school and high school competitions.

Minnesota will be represented in the national competition by a team from Wayzata High School. This will be the school's third appearance at the national competition since 2011.

The top 16 high school teams and the top 16 middle school teams in the National Finals will win \$1,000 for their schools' science departments.

Prizes for the top two high school teams for the 2018 NSB will be announced at a later date. (The first and second place high school teams from the 2017 NSB received all-expenses-paid science trips to Alaska, where they learned more about glaciology, marine and avian biology, geology, and plate tectonics.)

More than 275,000 students have participated in the National Science Bowl[®] in its 27-year history, and it is one of the nation's largest science competitions. More than 14,000 students compete in the NSB each year.

Know what's **below Call Of before you dig.**

April is set aside as National Safe Digging Month, designed to raise awareness of safe digging practices and the need to call 8-1-1 <u>before any</u> digging projects.

Underground Excavation Damages Cost \$1.5 BILLION

Common Ground Alliance

www.cga-dirt.com

Damage to underground utilities from digging activities carries a hefty price tag.

Common Ground Alliance (CGA), the stakeholder-run organization dedicated to protecting underground utility lines, people who dig near them, and their communities, released its comprehensive 2016 Damage Information Reporting Tool (DIRT) Report in 2017.

The report, which is the sum of all 2016 data submitted anonymously and voluntarily by facility operators, utility locating companies, one call centers, contractors, regulators, and others, estimates that the total number of underground excavation damages in the U.S. last year rose 20 percent from the year prior, to approximately 379,000, and conservatively cost direct stakeholders at least \$1.5 billion. The 2016 DIRT Report benefitted from a record-high number of event record submissions as well as a record-high Data Quality Index score (a measurement of the completeness of data submissions), yielding the most comprehensive analysis of damages to buried facilities ever compiled.

Data from 2016 informed CGA's first-ever estimate of the societal costs associated with underground

Always Call Before You Dig.



One easy call gets your utility lines marked and helps protect you from injury and expense.



Safe Digging Is No Accident: Always Call 811 Before You Dig Visit call811.com for more information.



facility damages in the U.S. As estimated by a very conservative model accounting only for stakeholders' direct costs related to a damage, 2016 damages alone cost approximately \$1.5 billion in the U.S. This estimate does not include property damage to excavating equipment or the surrounding area, evacuations of residences and businesses, road closures and/ or traffic delays, environmental impacts, legal costs, injuries or deaths. Customers and users of underground facilities were most impacted, shouldering just over 30 percent of the total societal costs, and emergency responders absorbed more than 23 percent.

While the 2016 damage ratio, which measures damages per 1,000 one call transmissions, increased 14 percent from 2015, construction spending has risen such that the ratio of damages to construction spending has dramatically declined since 2004 (the first year the DIRT Report was issued), and estimated damages have stabilized into the 300,000-400,000 range since 2010 despite increased construction activity in the interim.

"The substantial estimated economic impacts of damages to underground facilities across the U.S. likely do not come as a big surprise to damage prevention advocates who are dedicated to reducing that figure – along with the very human impacts these damages can have – on a daily basis. Nevertheless, we hope that the 2016 DIRT Report's analysis of the \$1.5 billion in societal impact is eye-opening to both the industry and the public at large, and provides clear evidence that reducing damages is solidly in the public interest," said Sarah K. Magruder Lyle, president and CEO of CGA. "The latest DIRT Report also examines damage prevention paradigms in other countries for the first time, which is an opportunity to consider how this information can help us can work toward our goal of zero damages."

Other significant findings from the 2016 DIRT Report include that damages caused by a failure to call 811 prior to digging have fallen to a record-low 16 percent, part of an encouraging long-term trend.

2016 damages alone cost \$1.5 billion in the United States.

Once again, CGA has made an interactive DIRT Dashboard accessible to the public through its website, allowing users to view and manipulate the data through the lens of a specific element, e.g., damages by state, root cause analysis, etc. It contains a series of dashboard visualizations that allow users to sort information through additional filters, giving damage prevention stakeholders a powerful tool for drilling down into the areas where they feel they can have the biggest positive impact. Added this year are the capabilities to filter several dashboards by state or year (inclusive of 2015 and 2016 data), as well as a new dashboard that centers around the U.S. Department of Transportation's Pipelines and Hazardous Materials Safety Administration's (PHMSA) determinations on the adequacy of state damage prevention programs.

"CGA's Data Reporting and Evaluation

Committee has worked tirelessly to recruit quality data submissions and explore new areas of analysis to inform the 2016 DIRT Report as part of its pursuit to provide damage prevention advocates and the public with comprehensive, relevant information," said Bob Terjesen, Data Committee co-chair from National Grid. "DIRT data is more accessible than ever with the interactive DIRT Dashboard hosted on the CGA website, making it possible for any stakeholder to explore the unique ways each of us can have an impact on the staggering \$1.5 billion in societal costs caused by damages to buried utilities, and on protecting the people who work near them."

The complete DIRT Annual Report for 2016 is available for download at www.commongroundalliance.com, and stakeholders interested in submitting data to the 2017 report or establishing a Virtual Private Dirt account should visit the DIRT site at www.cga-dirt.com.

About CGA

CGA is a member-driven association of nearly 1,700 individuals, organizations and sponsors in every facet of the underground utility industry. Established in 2000, CGA is committed to saving lives and preventing damage to North American underground infrastructure by promoting effective damage prevention practices. CGA has established itself as the leading organization in an effort to reduce damages to underground facilities in North America through shared responsibility among all stakeholders. For more information, visit CGA on the web at http://www.commongroundalliance.com.

Key Takeaways

This year's DIRT Report highlights several key takeaways that demonstrate that despite the increase in damages submitted to DIRT, the industry continues to make progress in several key areas:

- Estimated total U.S. damages increased 20 percent, from 317,000 to 379,000.
- Since 2010, damages have stabilized into the 300,000– 400,000 range despite there being a rebound in construction spending.
- Damages per 1000 transmissions increased 14 percent, from 1.54 in 2015 to 1.76.
- However, the rate is lower than the 2013 and 2014 rates of 2.07 and 1.84 respectively, indicating a long-term trend of

improvement.

- The ratio of damages to construction spending has declined dramatically from 0.63 damages per million dollars of construction spending in 2004 to 0.41 in 2016.
- Call before you dig awareness remains consistent with historical findings at 45 percent (survey taken June 2017).
- The societal costs associated with underground facility damages in the U.S. in 2016 are estimated at \$1.5 billion. This is a minimum estimate based on routine costs for stakeholders directly connected to a damaged facility. It does not include costs such as property damage, evacuations, road closures, environmental impacts, lawsuits, injuries, and fatalities



LET'S MEET AT ginnys Coffee Shop in Philip Seeks to Scatter Joy

Joni Moore

joni.moore@wce.coop


Kerry Burns had been thinking about opening a coffee shop in Philip for about 10 years. When the two-story Victorian house across the street from her daycare went up for sale, she saw her opportunity. Now Kerry and her daughters, Trisha Larson and Jenny Terkildsen, are the proud co-owners of ginnys (all lowercase and no apostrophe). They have been open for about two years and serve specialty coffees and have a gift shop.

The name ginnys came from Kerry's mom, Trisha and Jenny's grandmother, who passed away after a lengthy illness just before her 29th birthday.

"I just love the thought of people saying, 'Let's meet at ginnys!' " remarked Kerry. The building where they are located is in a house that was built in 1912. Before opening for business, the house had electrical and plumbing updates and a wall was taken out. They also added a restroom to the first floor for customers.

One thing that the owners want their customers to know is that they try to make their drinks as all-natural as possible. The syrups have no artificial colors or flavors. They also have their own recipe for cold brew which has been very popular.

The women are thankful for how supportive the



MEMBER FEATURE

community has been. According to Jenny, it did take some time for their customers to use ginnys to its full potential. "At first they would come in and get their drink and leave. Now they come in and sit down and it really feels like a coffee shop," Jenny said.

Trisha has noticed that she has gotten to know a lot more people in their small town, saying this, "Everyone is so friendly. Some people come in for conversation and a friendly face, along with their favorite coffee."

All the partners agree that the customers are their favorite thing about owning a coffee shop. Their motto is "Scatter Joy" and they hope that every customer leaves a little happier.

When the weather is cooperating, patrons can sit outside on the patio to enjoy their drinks and there is also a play area for their youngest customers to enjoy.


They have one full-time employee, Dani Terkildsen, who the owners regard as indispensable. According to Kerry, "Without Dani, we would probably all be dead from overwork." They also have five part-time employees.

If you would like to visit ginnys and get your coffee fix, it is located at 300 West Pine Street in Philip. Their hours are 7 a.m. to 5 p.m. Monday through Friday and 8 a.m. to 1 p.m. on Saturday. They are on Facebook and Instagram.





Co-owners of ginnys, Trisha Larson, Kerry Burns, and Jenny Terkildsen









A DAY WITH A LINEWORKER

Cooperatives' Dependable Problem Solvers

Paul Wesslund

NRECA Contributing Writer

Larry's typical day as an electric co-op lineworker actually started the night before. He was getting ready for bed when a woman reported her power was out. It was Larry's weekly overnight to be on call, so the co-op truck was already in his driveway. He drove it to the woman's house, ID'd a problem in the base of the meter, installed a temporary fix until an electrician could get out the next day and returned home two hours later. He would report for work at the co-op office by 7:30 the next morning.

"I like hunting down problems," said Larry. "I know I'm doing something the members can't do themselves. They depend on us."

Larry's like a lot of electric utility lineworkers, said Mark Patterson, director of safety and loss control for the South Dakota Rural Electric Association.

"There are more people who can't do this work than can do it," said Patterson. "It takes specific skills and intestinal fortitude. They're a 'get it done' type of personality."

Larry isn't like a lot of lineworkers, he is a lot of lineworkers. He's actually not a real person, but a combination of the real people interviewed for this story about a typical day for a lineworker.



CO-OP EMPLOYEES

Following procedure

Larry started his day in a room with the rest of the lineworkers, leafing through stacks of paper – checklists, maps, work orders – planning the day's work. They compared notes, asked who was familiar with the area they were headed to and analyzed last night's college ball game.

In addition to taking time to coordinate the plans and paperwork, these guys (there are a few women among the more than 15,000 co-op lineworkers around the country) need to keep track of a lot of equipment. Neatly organized shelves in the warehouse hold saws, drills, climbing hooks, insulated work poles, trash cans and binoculars. They need to be wearing safety gear or have it close at hand – hard hat, safety glasses, fire-retardant uniforms, steel-toed shoes, regular work gloves, hot-line safety gloves.

One more delay kept the crews from driving off to their first jobs, and it was probably the most important reason of all – the weekly safety meeting.

The co-op's safety coordinator opened the meeting. He said that while catastrophic contact with electric current is always top concern, today's meeting would focus on avoiding "slips, trips and falls that can cause very big issues." A safety specialist from the state co-op association told the group that he disagreed with the common idea that a lineworker's job is dangerous: "It's hazardous and unforgiving, but it doesn't have to be dangerous if you follow the right procedures. We have the tools, the rules and the knowledge that can keep it from being dangerous."

By mid-morning, the convoy was ready. Three lineworkers drove three trucks: a service truck, a bucket truck pulling a trailer with a large spool of wire and a digger truck with a huge auger on top and pulling a trailer carrying a backhoe. They headed across the county for the day's job – moving a ground-mounted transformer 500 feet up a hill, closer to an underground connection to a new barn.

"It's going to be muddy out there after the rain we've had," said Larry. "When you're working on underground connections, mud is not your friend."

They're a 'get 'er done' type of personality.

We neared the site by late morning. To avoid interrupting the field work, the team stopped for an early lunch. Over burgers, I asked Larry about his training and his typical day.

We don't say 'hurry up'

"There's nothing routine," he said. A work plan might get changed because someone crashed their car into a utility pole. Tomorrow he would be presenting a safety demonstration to a group of elementary school students. He told about the satisfac-

National Lineworker Appreciation Day April 9, 2018

More than 15,000 electric cooperative lineworkers serve on the front lines of our nation's energy needs, maintaining 42 percent of electric distribution lines.

Lineworkers perform intricate work, often in dangerous conditions, to ensure we receive the safe, reliable power we depend on.



tion of traveling out of state to help repair hurricane damage.

When the caravan arrived at the work site, the trucks drove up the packed, crushedrock driveway, avoiding the soft ground on either side.

The three lineworkers gathered near the front of one of the trucks for what a lot of co-ops call a "tailgate meeting" and this co-op calls a "job briefing." They read through forms, noting the address, cross street, job and account number. All three men signed the form.

They broke their huddle and de-energized the lines they would be working on, calling to let the office know the power had been cut. The next step was to use the backhoe to dig around the new connection pipes sticking out of the ground, making room for a ground-mounted transformer.

When the backhoe finished digging around the new transformer location, it drove down to the old transformer site. The crew unhooked the electric connections then chained the transformer to the backhoe's loader bucket to be carried up the hill. But to keep the backhoe from getting stuck in the mud on the trip up the hill, the trucks had to be backed down the driveway to clear the way for the backhoe to drive up on firmer ground.

Two of the crew pulled new wire underground, then cut and spliced the two-inch diameter wires into the transformer box. They secured the connections before cleaning up the work site.

On the return trip, the convoy visited the truck stop to top off the gas tanks. Back at the co-op, they checked the paperwork for the next day's jobs, then stocked the trucks with the equipment they would need for an early start.

Before we said goodbye, I asked Larry what thought of the time it took to follow all the procedures of their work day.

"We don't think, 'this is taking a long time," he said. "We just think, 'this is how you do it.' We don't say, 'hurry up.' We look out for each other."

Paul Wesslund writes on cooperative issues for the National Rural Electric Cooperative Association, the Arlington, Va.-based service arm of the nation's 900-plus consumer-owned, not-forprofit electric cooperatives.



YOUNG, PROFESSIONAL AND RURAL:

South Dakota Leaders Talk of How to Connect

Brenda Kleinjan


brenda.kleinjan@sdrea.coop

Two South Dakotans – one an electric cooperative employee and the other a co-op director – took to the national stage to discuss what it takes to attract and keep young professionals in rural America.

Courtney Deinert, communications manager at Central Electric Cooperative in Mitchell, S.D., and Jamie Lewis, secretary of the board of directors at West River Electric Association in Wall, S.D., were two of four speakers on a panel entitled, "Attracting and Retaining Young Professionals to Rural America." The panel was moderated by Adam Schwartz of the Cooperative Way and was one of the sessions held at the National Rural Electric Cooperative Association annual meeting in Nashville, Tenn., Feb. 25-28. Other panelists included a college student from Wisconsin and a Kentucky dairy farmer/lobbyist/trial lawyer.

Deinert had a unique story to tell.

As a high school senior, she received a scholarship from her local electric cooperative, Charles Mix Electric Association in Lake Andes. She used the



CO-OP NEWS

scholarship money to pursue an undergraduate degree in English at the University of South Dakota in Vermillion and her master's degree in adult and higher education.

"I like to think that scholarship has come full circle for my hometown co-op. I work at a neighboring co-op and I get to collaborate between my hometown co-op and my current cooperative on projects," Deinert said.

She said the investment made by her cooperative was important but the co-op's follow up left an impression.

"Just because a high school student isn't interested in becoming a lineman or an accountant doesn't mean they won't play a role in your cooperative someday," she told those gathered.

She stressed the follow up with area youth is important.

"They do want to help. They do want to be involved and they WILL come back to rural America if we help them with that follow up," she said.

In 2013, at 23 years old, Jamie Lewis was elected to the board of directors of West River Electric Association in Wall, S.D. He is arguably one of the youngest electric cooperative directors in the nation.

"I had just come out of college and an older director approached me and said, 'I have a job for you if you're interested. Run

Just because a high school student isn't interested in becoming a lineman or an accountant doesn't mean they won't play a role in your cooperative someday.

for the West River Electric board," Lewis recounted. Lewis graduated from South Dakota State University with a degree in animal science and minors in agribusiness, ag marketing and business. He returned home to work in the family's family ranch and help with the family's insurance business. "It was a contested election and I was lucky enough to be elected. I was then selected to be board secretary," said Lewis.

He then set his sights on running for a national cooperative board.

"I was later elected to the Federated Rural Electric Insurance Exchange board of directors," Lewis said. Federated is the insurer of many of America's electric cooperatives.

Lewis noted that his fellow directors are not typically in his age demographic.

"Most of them have kids or grandkids older than me," Lewis said. The age difference can be a benefit, he said. "Sometimes I look at the issues a little different from the others."

"Being part of the co-op allowed me to come back to rural America and be part of that," he said.

The panelists all agreed that being able to be connected via Internet is essential in keeping people in rural America.

"The internet for this generation is what electricity was 80 years ago," Schwartz noted during the panel.





March 24

Spring Craft Fair/Flea Market, American Legion Hall, Wagner, SD, 605-384-3543

March 24

Milltones Spring Show, 7 p.m., High School Theatre, Milbank, SD

April 5

McCrossan's Wildest Banquet Auction in the Midwest featuring A Night Out with the PBR, 5:30 p.m., Arena, Sioux Falls, SD, Tickets: \$75 each, 605-339-1203, www.mccrossan.org

April 6

SPURS Spring Dance, Dakota Events Center, Aberdeen, SD, Tickets available at the Hitch 'N Post or by calling 605-226-1099

April 6-7

Forks, Corks and Kegs Food, Wine and Beer Festival, Deadwood, SD, 605-578-1876

April 6-8

Professional Bull Riders Built Ford Tough Series, Sioux Falls, SD, 605-367-7288

April 6-8

65th Annual Hayes Play, Hillbilly Hankerin', April 6-7 at 7 p.m. CST, April 8 at 2 p.m. CST, Hayes, SD, 605-567-3567 yost@gwtw.net

April 7-8

Spring Zonta Vendor and Craft Show, Northridge Plaza, Pierre, SD, 605-222-1403, bkstand@pie.midco.net

April 7-8

Hats Off to the Artists Art Show, Faulkton, SD, 605-598-4160



April 28-29: Quilters Guild 2018 Quilt Show, Saturday 9 a.m. to 5 p.m., Sunday 10 a.m. to 4 p.m., Swiftel Center, Brookings, SD, 605-690-8281 or mcfarlas@brookings.net

April 25-29

Black Hills Film Festival, Hill City, SD, 605-574-9454

April 27-29

Short Grass Arts Council's 19th Gallery Art Show, Chamber of Commerce Community Room, Pierre, SD, 605-567-3562, dan46@gwtc.net

April 28-29

Bike Show, Ramkota Convention Center, Aberdeen, SD, 605-290-0908

May 5

Consignment Auction, Prairie Village, Madison, SD, 800-693-3644, www.prairievillage.org

May 6

Opening Day, Prairie Village, Madison, SD, 800-693-3644, www.prairievillage.org

May 13

1880 Train Mother's Day Express, Hill City, SD, 605-574-2222

May 18 Turkey Races, Huron, SD, 605-352-0000

May 18-19

Sioux Empire Film Festival, Sioux Falls, SD, 605-367-6000

May 18-20

State Parks Open House and Free Fishing Weekend, Pierre, SD, 605-773-3391

May 18-20

Tesla Road Trip Rally, Custer, SD, 605-673-2244

June 3

Prairie Village Pageant, Prairie Village, Madison, SD, 800-693-3644, www.prairievillage.org

June 7-9

Senior Games, Sioux Falls, SD, Contact Nicole Tietgen at 605-665-8222

June 8

Northern Bull Riding Tour, Prairie Village, Madison, SD, 800-693-3644, www.prairievillage.org

June 8-9

Senior Games, Spearfish, SD, Contact Brett Rauterhaus at 605-772-1430

June 15-16

Czech Days, Tabor, SD, www.taborczechdays.com, taborczechdays@yahoo.com

June 16

Holy Rocka Rollaz concert, Prairie Village, Madison, SD, 800-693-3644, www.prairievillage.org

To have your event listed on this page, send complete information, including date, event, place and contact to your local electric cooperative. Include your name, address and daytime telephone number. Information must be submitted at least eight weeks prior to your event. Please call ahead to confirm date, time and location of event.